## IDEM STAINLESS STEEL IP69K SAFETY INTERLOCK SWITCH K-SS

208003HF K-SS QC M23 12way '2NC 1NO' - HF actuator

- Universal fitting established footprint
- 52mm wide x 99mm long
- Replaceable contact blocks
- Head rotates to give 4 actuator entry points
- Suitable for most general applications





## Product description

IDEM's HYGIECAM Series of Interlock Switches have a rugged Stainless Steel 316 body and have been designed to cope with the rigorous applications of the Food Processing, Pharmaceutical, Packaging and Petro-Chemical Industries.

They have IP69K enclosure protection (maintained by a double seal lid gasket and seals) and can be high pressure hosed with detergent at high pressure and high temperature.

Designed to fit to the leading edge of sliding, hinged or lift off machine guards. They provide a forced disconnect of the safety contacts at the withdrawal of the actuator and have an anti-tamper mechanism. The head can be rotated to give 4 actuator entry positions. For extra durability, Flexible Actuators are available.

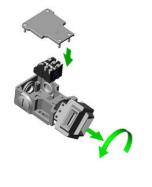
Contact blocks are replaceable with optional explosion proof versions. They are sealed to IP69K and survive most caustic wash down solutions.

The head can be rotated to give 4 actuator entry positions.

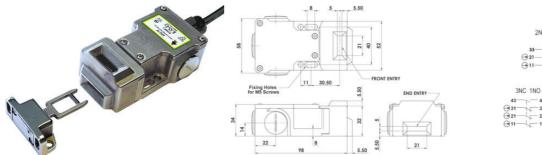


Designed with a removable lid to fit replaceable contact blocks. For extra durability flexible actuators are available. Specifications

•	
Actuator	Heavy duty flexible
Annual usage	8 cycles per hour/24 hours per day/365 days
Approvals	ISO 14119, EN60947-5-1, EN60204-1, ISO 13849-1, EN62061, UL 508
Atex approved	No
Central Material	Stainless steel 316
Conduit entry	M23 12 Pole
Contacts	2NC 1NO
Head material	Stainless steel 316
IP Class	IP67, IP69K
Maximum approach / withdrawal speed	600
Mechanical reliability B10d	2.5x10 <sup>6</sup> operations at 100mA load
Mounting	4 x M5
MTTFd	356 years
Operating temperature	-2580°C
PFHd	3.44 x 10 <sup>-8</sup>
PL	e acc. ISO13849-1
Rated insulation voltage	500V ac
SIL	3 acc. EN62061
Thermal current (Ith)	5
Travel for positive opening	8
Withstand voltage	2500V ac

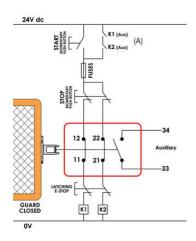







2012	1000	
2NC	1NO	3NC

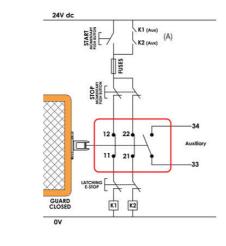
 $33 - 34 \quad \bigcirc 31 - 32 \\ \bigcirc 21 - 22 \quad \bigcirc 21 - 22 \\ \bigcirc 11 - 12 \quad \bigcirc 11 - 12$ 











21	3NC			
33-	-34	<b>⊕</b> 31−	N	-32
· 21-	-22	-21-	-1-5	-22
⊕11—	1-12	<b>⊕</b> 11-	-4-	-12

31	NC 1N	10	21	VC 2N	0		4NC	
43	7	- 44	43	7	- 44	<b>⊕</b> 41	Th	- 42
<b>⊕</b> 31−	T	- 32	33-	-	- 34	<b>⊕</b> 31-	-tr	- 32
⊕21-	4	- 22	<b>⊕</b> 21-	4	- 22	@21-	-40	- 22
⊕11-	4	12	<b>⊕</b> 11−	4	- 12	<b>⊕</b> 11-	-4-	- 12