IDEM STAINLESS STEEL IP69K GUARD LOCKING SWITCH KL1-SS

220307HFH

KL1-SS M20 230v (lock status) LED2 - HFH actuator

- · Solenoid locking
- Provides 4 actuator entry points
- Compact 63mm wide x 143mm long
- 2 lock monitoring safety contacts
- Rotatable head





Product description

The KL1-SS Series Guard Locking switches have a rugged Stainless Steel 316 body and have been developed with a holding force of 1600N to keep medium to large guard doors closed until hazards have been removed.

They are designed to cope with the rigorous applications of the Food Processing, Packaging, Pharmaceutical and Petro-Chemical industries.

They have IP69K enclosure protection (maintained by a double seal lid gasket and seals) and can be high pressure hosed with detergent at high temperature.


They have a low compact body profile with fixing holes on an industry standard 40mm centre to enable easy fitting to new or existing guards (or where replacement of a non locking tongue switch is required).

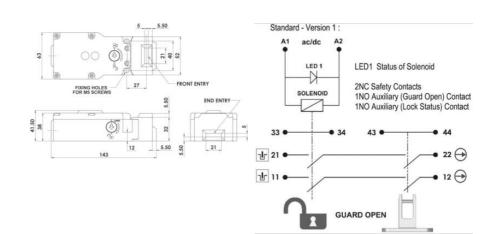
The head will rotate to provide up to 4 actuator entry positions.

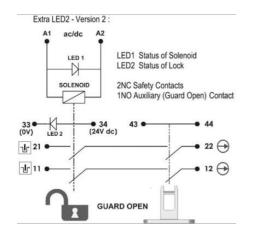
Specifications

Actuator	Heavy duty s/steel	
Annual usage	8 cycles per hour/24 hours per day/365 days	
Approvals	ISO 13849-1, ISO 14119, EN60204-1, EN62061, EN60947-5-1, UL 508	
Central Material	Stainless steel 316	
Conduit entry	M20	
Contact Type	2NC safety contacts, 1NO auxiliary contact (guard open)	
Contacts	2NC 1NO	
Head material	Stainless steel 316	
Holding force (F1Max)	2000	

IP Class	IP69K, IP67	
LED Display	LED2 lock status: closed and locked, LED1 solenoid power	
Manual Operation	Standard manual release lid and side	
Maximum approach / withdrawal speed	600	
Mechanical reliability B10d	2.5 x 10 ^s operations at 100mA load	
Mounting	2 x M5	
MTTFd	356 years	
Operating temperature	-2550°C	
PFHd	3.44 x 10 ⁻⁸	
PL	e acc. ISO13849-1	
Rated insulation voltage	600V ac	
SIL	3 acc. EN62061	
Solenoid Voltage	230V ac	
Thermal current (Ith)	5	
Travel for positive opening	10	
Utilisation category	AC15, A300, 3 A	
Withstand voltage	2500V ac	

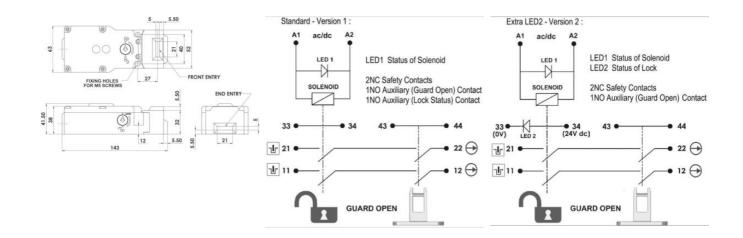






	6.0 5	5.0 0	mı
11/12	Open		
21/22	Open		1
33/34		Open	1
43/44	Open		





	6.0 5.0	
11/12	Open	
21/22	Open	
33/34		Open
43/44	Open	