IDEM STAINLESS STEEL IP69K GUARD LOCKING SWITCH KL1-SS

220009HF

KL1-SS QC M12 8way 230v LED only - HF actuator

- · Solenoid locking
- Provides 4 actuator entry points
- Compact 63mm wide x 143mm long
- 2 lock monitoring safety contacts
- Rotatable head





Product description

The KL1-SS Series Guard Locking switches have a rugged Stainless Steel 316 body and have been developed with a holding force of 1600N to keep medium to large guard doors closed until hazards have been removed.

They are designed to cope with the rigorous applications of the Food Processing, Packaging, Pharmaceutical and Petro-Chemical industries.

They have IP69K enclosure protection (maintained by a double seal lid gasket and seals) and can be high pressure hosed with detergent at high temperature.

They have a low compact body profile with fixing holes on an industry standard 40mm centre to enable easy fitting to new or existing guards (or where replacement of a non locking tongue switch is required).

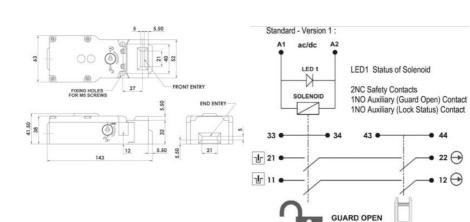
The head will rotate to provide up to 4 actuator entry positions.

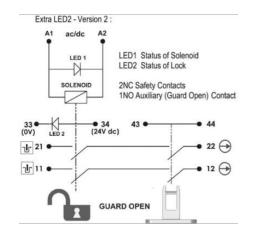
Specifications

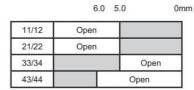
Actuator Heavy duty flexible Annual usage 8 cycles per hour/24 hours per day/365 days Approvals ISO 13849-1, ISO 14119, EN60204-1, EN62061, EN60947-5-1, UL 508 Central Material Stainless steel 316 Conduit entry M12 8 Pole
Approvals ISO 13849-1, ISO 14119, EN60204-1, EN62061, EN60947-5-1, UL 508 Central Material Stainless steel 316
Central Material Stainless steel 316
Conduit ontry M12.9 Pole
Conduit entry M12 8 Pole
Contact Type 2NC safety contacts, 1NO auxiliary contact (guard open), 1NO auxiliary contact (lock open)
Contacts 2NC 2NO
Head material Stainless steel 316
Holding force (F1Max) 2000

IP Class	IP69K, IP67	
LED Display	LED1 solenoid power	
Manual Operation	Standard manual release lid and side	
Maximum approach / withdrawal speed	600	
Mechanical reliability B10d	2.5 x 10 ^e operations at 100mA load	
Mounting	2 x M5	
MTTFd	356 years	
Operating temperature	-2550°C	
PFHd	3.44 x 10 ⁻⁸	
PL	e acc. ISO13849-1	
Rated insulation voltage	600V ac	
SIL	3 acc. EN62061	
Solenoid Voltage	230V ac	
Thermal current (Ith)	5	
Travel for positive opening	10	
Utilisation category	AC15, A300, 3 A	
Withstand voltage	2500V ac	



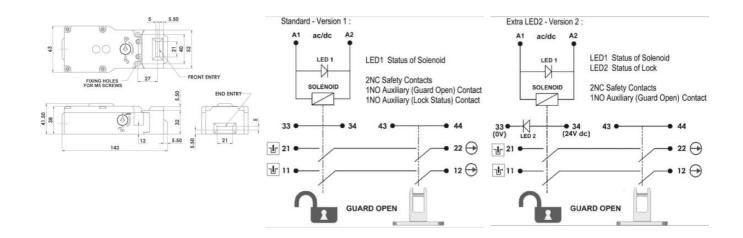








22 🕀



	6.0	5.0 Om
11/12	Open	
21/22	Open	
33/34		Open
43/44	Open	