IDEM STAINLESS STEEL IP69K GUARD LOCKING SWITCH KL1-SS

220008F KL1-SS 1/2NPT 230v LED only - flat actuator

- Solenoid locking
- Provides 4 actuator entry points
- Compact 63mm wide x 143mm long
- 2 lock monitoring safety contacts
- Rotatable head





Product description

The KL1-SS Series Guard Locking switches have a rugged Stainless Steel 316 body and have been developed with a holding force of 1600N to keep medium to large guard doors closed until hazards have been removed.

They are designed to cope with the rigorous applications of the Food Processing, Packaging, Pharmaceutical and Petro-Chemical industries.

They have IP69K enclosure protection (maintained by a double seal lid gasket and seals) and can be high pressure hosed with detergent at high temperature.

They have a low compact body profile with fixing holes on an industry standard 40mm centre to enable easy fitting to new or existing guards (or where replacement of a non locking tongue switch is required).

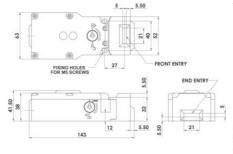
The head will rotate to provide up to 4 actuator entry positions.

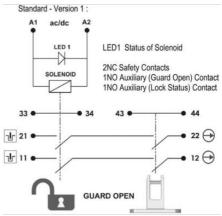
Specifications

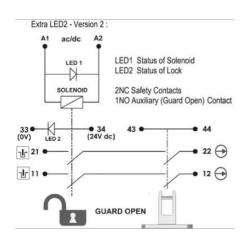
Actuator	Flat		
Annual usage	8 cycles per hour/24 hours per day/365 days		
Approvals	ISO 13849-1, ISO 14119, EN60204-1, EN62061, EN60947-5-1, UL 508		
Central Material	Stainless steel 316		
Conduit entry	1/2" NPT		
Contact Type	2NC safety contacts, 1NO auxiliary contact (guard open), 1NO auxiliary contact (lock open)		
Contacts	2NC 2NO		
Head material	Stainless steel 316		
Holding force (F1Max)	2000		

IP Class	IP69K, IP67		
LED Display	LED1 solenoid power		
Manual Operation	Standard manual release lid and side		
Maximum approach / withdrawal speed	600		
Mechanical reliability B10d	2.5 x 10 ^e operations at 100mA load		
Mounting	2 x M5		
MTTFd	356 years		
Operating temperature	-2550°C		
PFHd	3.44 x 10⁻ ⁸		
PL	e acc. ISO13849-1		
Rated insulation voltage	600V ac		
SIL	3 acc. EN62061		
Solenoid Voltage	230V ac		
Thermal current (Ith)	5		
Travel for positive opening	10		
Utilisation category	AC15, A300, 3 A		
Withstand voltage	2500V ac		







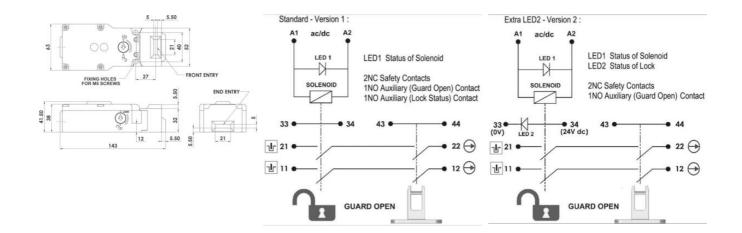


6.0 5.0 0mm

11/12	Open	
21/22	Open	
33/34		Open
43/44		Open



, i U i



	6.0 5	5.0	0mm
11/12	Open		
21/22	Open		
33/34		Open	
43/44		Open	