IDEM STAINLESS STEEL IP69K GUARD LOCKING SWITCH KL1-SS

220006 KL1-SS QC M12 8way 110v LED only

- Solenoid locking
- Provides 4 actuator entry points
- Compact 63mm wide x 143mm long
- 2 lock monitoring safety contacts
- Rotatable head





Product description

The KL1-SS Series Guard Locking switches have a rugged Stainless Steel 316 body and have been developed with a holding force of 1600N to keep medium to large guard doors closed until hazards have been removed.

They are designed to cope with the rigorous applications of the Food Processing, Packaging, Pharmaceutical and Petro-Chemical industries.

They have IP69K enclosure protection (maintained by a double seal lid gasket and seals) and can be high pressure hosed with detergent at high temperature.


They have a low compact body profile with fixing holes on an industry standard 40mm centre to enable easy fitting to new or existing guards (or where replacement of a non locking tongue switch is required).

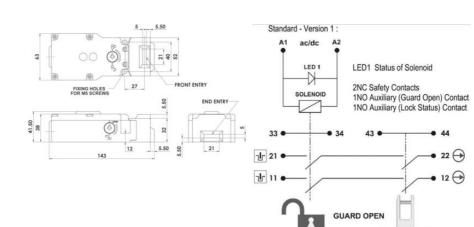
The head will rotate to provide up to 4 actuator entry positions.

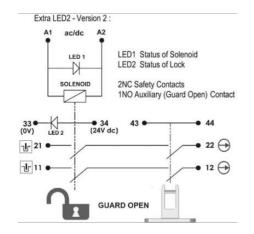
Specifications

d
r hour/24 hours per day/365 days
1, ISO 14119, EN60204-1, EN62061, EN60947-5-1, UL 508
eel 316
contacts, 1NO auxiliary contact (guard open), 1NO auxiliary k open)
eel 316

IP Class	IP69K, IP67
LED Display	LED1 solenoid power
Manual Operation	Standard manual release lid and side
Maximum approach / withdrawal speed	600
Mechanical reliability B10d	2.5 x 10 ^e operations at 100mA load
Mounting	2 x M5
MTTFd	356 years
Operating temperature	-2550°C
PFHd	3.44 x 10 ⁻⁸
PL	e acc. ISO13849-1
Rated insulation voltage	600V ac
SIL	3 acc. EN62061
Solenoid Voltage	110V ac
Thermal current (Ith)	5
Travel for positive opening	10
Utilisation category	AC15, A300, 3 A
Withstand voltage	2500V ac

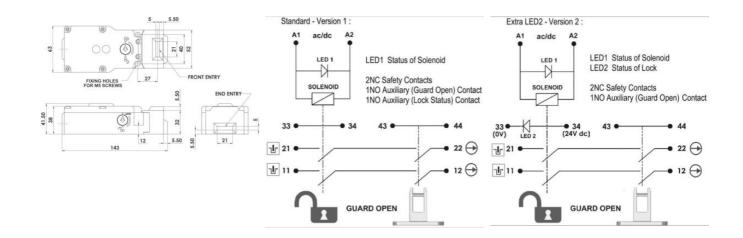






	6.0	5.0	0mm
11/12	Open		
21/22	Open		
33/34		Open	
43/44		Open	





	6.0	5.0 Om
11/12	Open	
21/22	Open	
33/34		Open
43/44	Open	